Cool and Green Roofs Dubuque, Iowa

Civil and Environmental Engineering,

University of Iowa







Rose Schweitzer
Project Manager



Leonardo Islas
Structural Lead



Giulio Diaz-Elizalde

Tech Support & Designer



Sara Bayas
Tech Support & Designer



Outline

Client and Site Location

Cool and Green Roofs Overview

Sustainable Components

Cool Roof Design

Integrated Design


Energy Efficiency and Production

Structural Analysis

Project Cost Estimate



Five Flags Civic Center





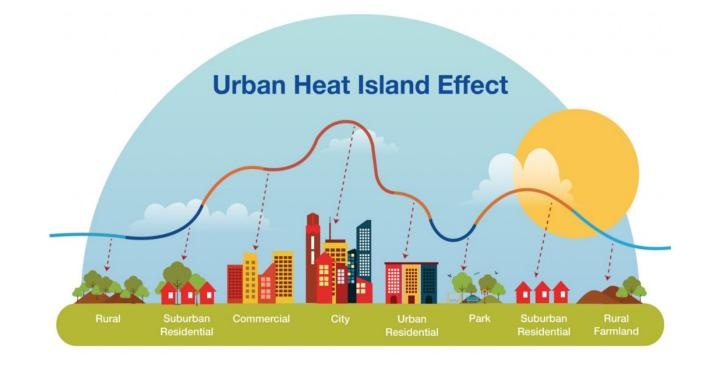
City of Dubuque Contacts:

- Marie L. Ware, Leisure Services Director
- Jared Charland, Project and Facilities Manager



The Problem: Heat Island Effect

- → Heat islands are urbanized areas that experience higher temperatures than outlying rural areas
- → Sunlight is absorbed by dark pavements and roofs, which in turn warm the air
- → Causes:
 - Urban Development
 - Human Activity
 - Urban Geometry
- → Impacts:
 - Air Quality
 - Higher Energy Usage
 - Global Warming Contributions
- → Mitigation Strategies:
 - o Cool Roofs
 - Green Roofs
 - Urban Planning





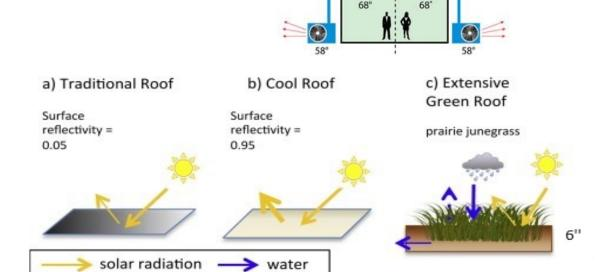
The Solution: Cool Roofs and Green Roofs

- Designed to reduce heat island effect
- Designed to reflect more sunlight than a typical roof
- Great alternatives for energy efficiency and cost savings

Cool Roofs:

- l) lower initial cost
- 2) high reflectivity

- **Green Roofs:**
- 1) aesthetic improvement
- 2) stormwater management
- 3) longevity





Sustainable Components







Cool Roof

Green Roof

Solar Panels



Five Flags Civic Center

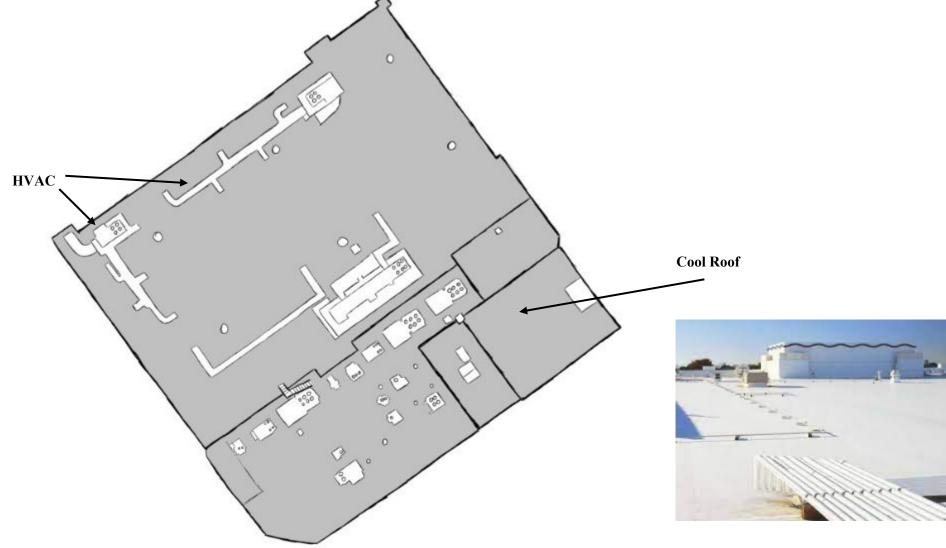


Roof Area	Use	Design 1: Cool Roof	Design 2: Integrated Roof
1	Theater	Cool Roof	Cool Roof
2	Arena	Cool Roof	Cool and Green Roof
3	Offices and Ticketing	Cool Roof	Cool Roof and Solar Panels



Design 1: Cool Roof

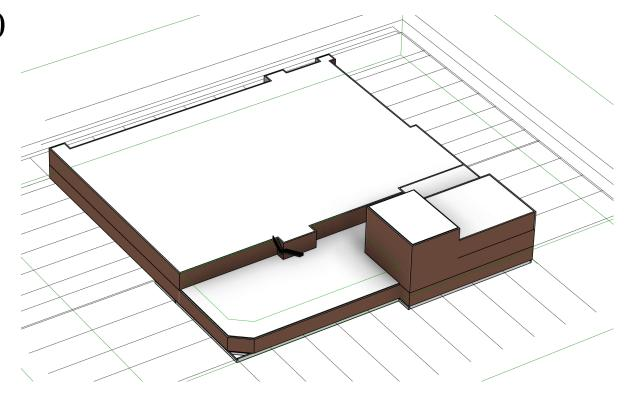






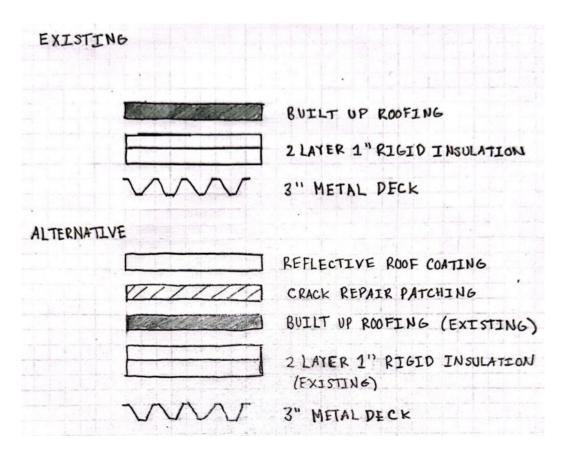
Design 1: Cool Roof

- → New cool roof cover on all 71,350 square feet
- → Three material options
 - Single-Ply Membrane (with polyurethane rigid foam)
 - Composite Tiling
 - Light-Colored Paint or Coating

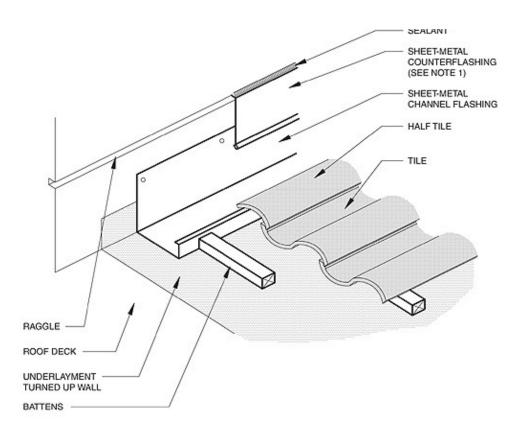


Cool Roof Material Alternatives:

Paint/Coating

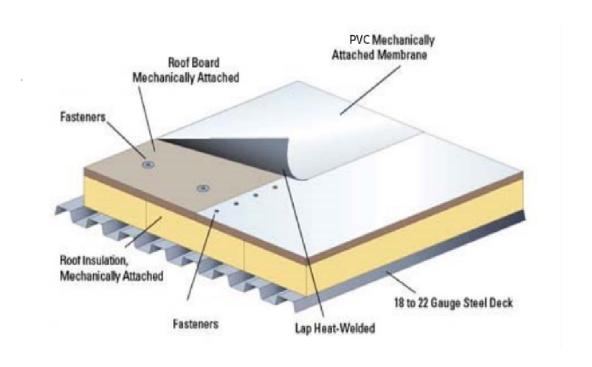


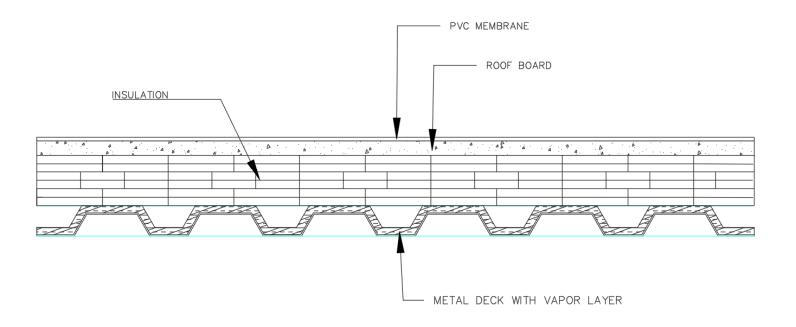
Composite Tile



Material Recommendation:

Single-Ply Membrane with Polyurethane Rigid Foam





- → Insulator: Polyurethane Rigid Foam
- → Cool Coat: PVC Single-Ply
 Membrane roll, attached with
 fasteners
- → Lifespan: 30 years





Insulation Replacement

- Current R-value is 13
- Renovate with R-value of 30+ according to modern codes

Insulation Type	Location	Thickness	R-Value	Cost	
Spray Foam	Under Roof Deck	1 inch	6.5	\$213,012	
Insulation Rigid Foam Board	Above Roof Deck	3.5 inches	24	\$182,688	
Waterproofing Membrane and Gypsum Board	Above Insulation Board	0.5 inch	0.5	\$65,146	
Total		5 inches	31	\$460,846	



Cost Estimate: Cool Roof Options

Cool Roof Type	Cost to Remove Existing	Construction Costs (includes insulation material)	Total
Composite Tile	\$64,200	\$1,229,350	\$1,319,350
Paint/Coating	NA	\$539,000	\$539,000
Single-Ply Membrane	\$64,200	\$939,200	\$1,029,200

^{*}Cost estimation does not include insulation installation costs



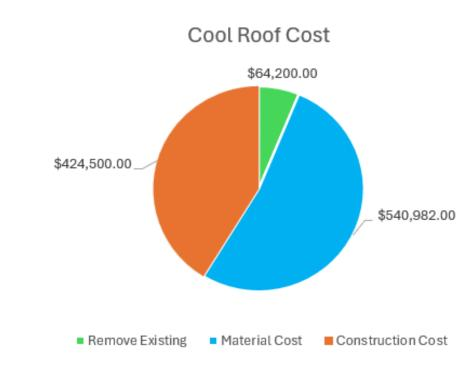
Estimated Return on Investment

Cool Roof Type	Total Cost	Annual Savings	Payback Period
Composite Tile	\$1,319,350	\$23,550	56 years
Paint/Coating	\$539,000	\$14,270	38 years
Single-Ply Membrane	\$1,029,200	\$23,550	43 years



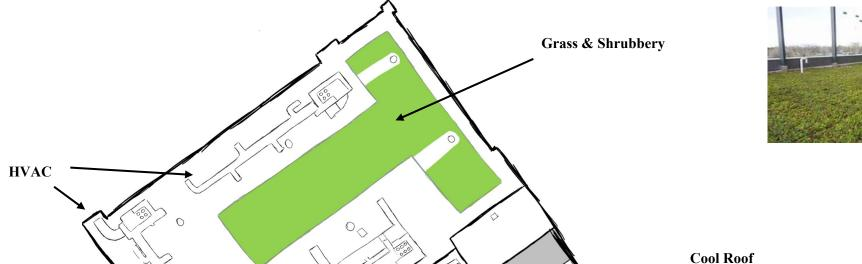
Cool Roof Construction Cost Estimate

				Cost Per		Total Cost (Incl. 6%	
Material	Unit	Coverage	No. Units	Un	it tax)		()
Cool Roof:							
Polurethane Rigid Board Insulation	ft ²	416	172	\$	1,000.63	\$	182,688.00
PVC Membrane	ft ²	1000	72	\$	1,050.00	\$	80,136.00
Vapor Barrier	ft ²	1000	72	\$	477.00	\$	38,858.00
Spray Foam Insulation	ft^2	92	776	\$	259.00	\$	213,012.00
			R	emo	ve Existing	\$	64,200.00
				Ма	terial Cost	\$	540,982.00
			Cor	nstru	ction Cost	\$	424,500.00
Total Cost Estimation:							
				Cool	Roof Cost	\$1	,029,682.48
		Permit, Revie	wal, Issuance,	and	Code fees	\$	6,027.68
						\$1,	,035,710.16



Design 2: Integrated Roof







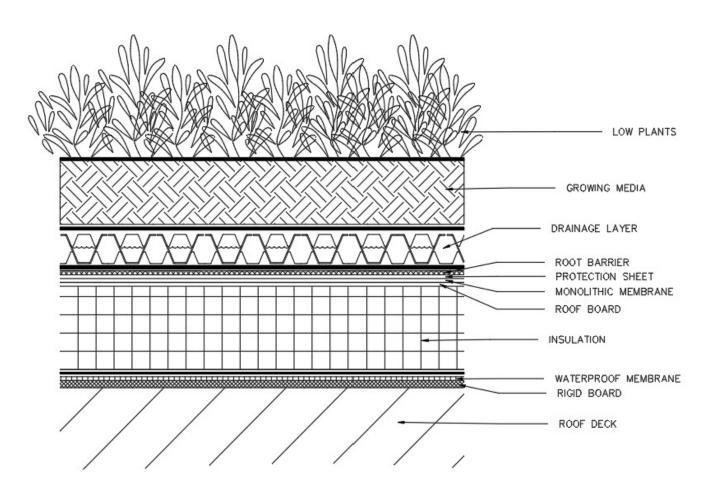




Solar Panels

Cool Roof

Green Roof








Energy Codes

- Energy Codes Used: IECC 2021 and ASHRAE 2021
- Department of Energy (DOE) Programs estimates: \$138 Billion in cost savings implementing new standards.
- DOE has \$225 million of available funding to state and local entities

Building Codes Implementation for Efficiency and Resilience

Office of Energy Efficiency & Renewable Energy



STANDARD

ANSI/ASHRAE/IES Standard 99.1-2022

(Supersides ANSEAS-RAE/ES Standard 90.1-2019) Includes ANSEAS-RAE/ES abbroks listed in Appendix PF

Energy Standard for Sites and Buildings Except Low-Rise Residential Buildings (I-P Edition)

See Informative Apparells IV for does of approval by HIVBAE, the Burninsing Engineering Society, and the American Historial Secretaria frontain.

The Standard is under continuous monteness by a Standard Standard Propert Committee (SPPC) for which the Standard Committees (SPPC) for which the Standard Committees is conditional to committee for good to regular publication of additional or continuous, containing numerical testing, discommittees (committees and committees for those publications are supported for the containing of the Standard Institutions for force on addition a company on the Standard Institutions for force on addition a company on the Standard Institutions for force on additional committees on the standard Institution for force of SPPC "making in committees of property of the Standard Institutions for force on the Standard Institution for force of SPPC and the Standard Institution for the SPPC and the Standard Institution for the SPPC and the

The latest without of an APARC Standard ring the proclamat from the APARCAL content formulationing of their APARCA CONTENT STANDARD CONTENTS (WITCHISO), Proceedings of the Content of STANDARD CONTENTS (APARCA CONTENTS OF THE APARCA CONTENTS OF THE APAR

0.202.40 RMC

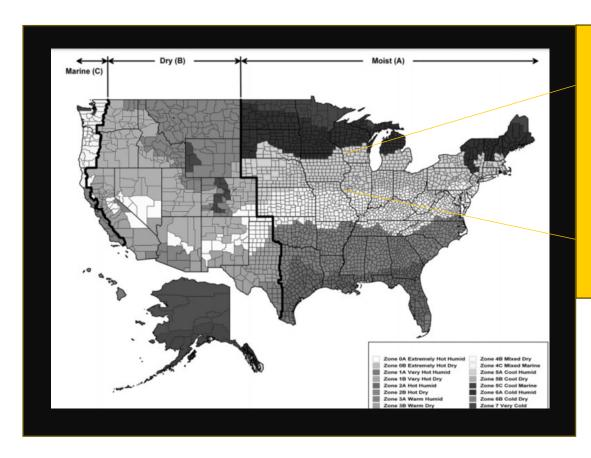
65% (04)-233

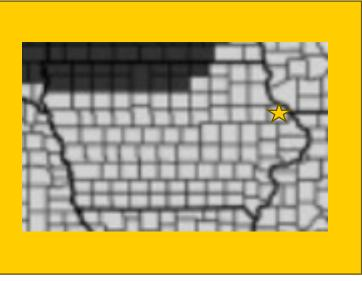






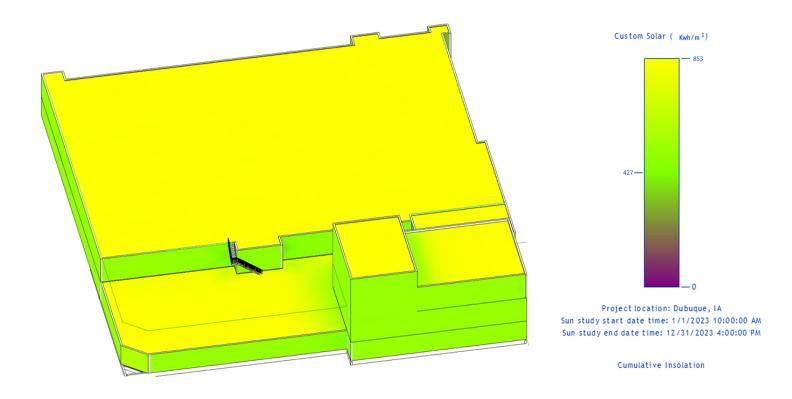
Dubuque Climate Zone





- Iowa Climate Region6A: Cold Humid
- Climate Maps have altered this decade
- Climate Zones
 determine building
 energy requirements

Existing Energy Efficiency

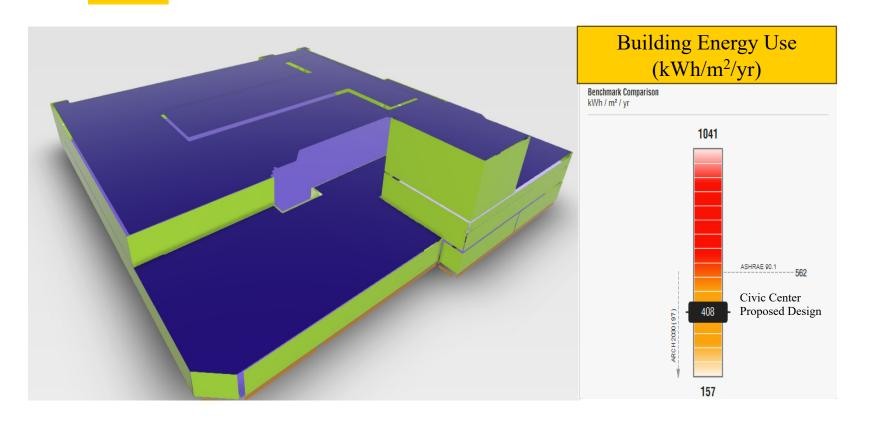


Existing Building Energy Model:

- Building Conditions- 2-in Insulation & Air-Insulated Walls
- Current Energy Exposure on Roof: 853 kWh/m^2
- Greater amount of exposure, higher surface temperature



Design Energy Efficiency



Proposed Building Energy Model:

- Building Conditions 3.5" Insulation & Air Insulated Walls
- Simulated Exposure on Roof: 408 kWh/m^2
- Overall Reduction: 52%



Solar Panels





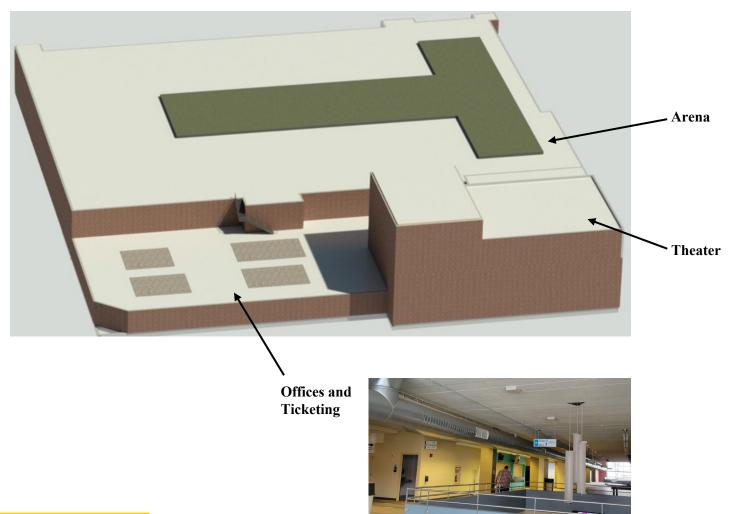
System Size	Material Costs	Installation Costs	Total	Total after 30% Tax Credit	Annual Energy Output*	Annual Savings**	Payback Period
55 kW 105 panels 2,500 sq. ft	\$158,210	\$8,702	\$166,912	\$116,838	96,588 kWh	\$13,522	8.6 years


*Estimated solar panel efficiency: 20%

**Estimated cost of 1 kWh in Iowa: \$0.14



Structural Analysis



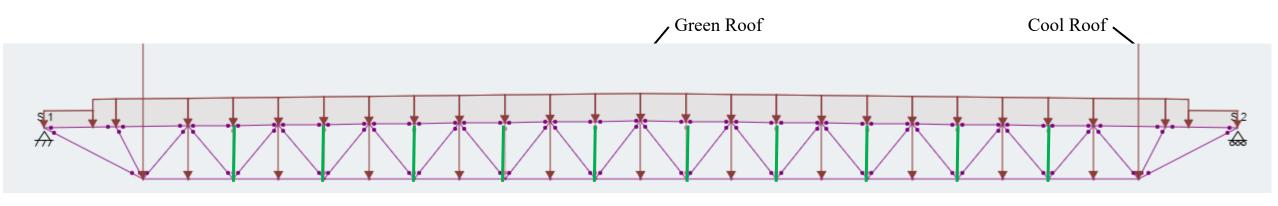






Trusses Cool Roof Additional Loading Additional Loading 1 psf Additional Loading 35 psf I psf Additional Loading 1 psf EEXEGO FEINFORCEMENT BOTTOM CHORD








Redesign of Truss 2L

2L 6"x6"x7/8"

2L 3"x3"x1/4"


Girders and Columns








Concrete Plank



Hollow-Core Concrete Plank



Solar Panels on Roof Area Three

Integrated Roof Payback Period

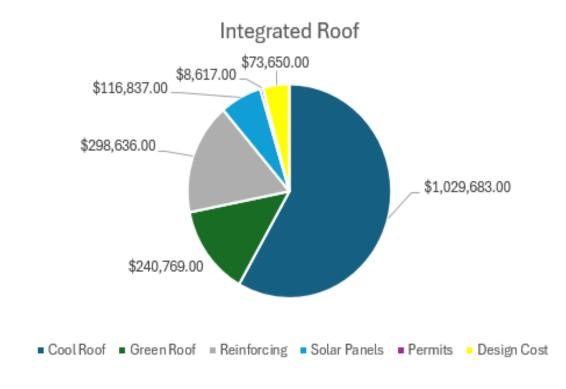
Component	Square Footage	Total Cost	Annual Savings	Payback Period
Cool Roof	59,350 sq. ft	\$1,029,200	\$19,586	43 years
Green Roof	12,000 sq. ft	\$539,404	\$5,520	98 years
Solar Panels	2,500 sq. ft	\$116,838	\$13,522	8.6 years
Total	71,350 sq. ft	\$1,768,190*	\$38,628	46 years

^{*}Total cost includes addition of design fees



Integrated Roof Construction Cost Estimate

					Tot	al Cost
Material		Coverage	No. Units	Cost Per Unit		
Cool Roof:	- Cilic	ooronago	ito: Oiiito	COSCI GI CIIIC	,	ou o n tan
Polurethane Rigid Board Insulation	ft ²	416	172	\$ 1,000.63	\$	182,688.00
PVC Membrane	ft ²	1000	72	\$ 1,050.00	\$	80,136.00
Vapor Barrier	ft ²	1000	72	\$ 477.00	\$	38,858.00
Spray Foam Insulation	ft ²	92	776	'	\$	213,012.00
Spray i Cam misutation	10	02	770	Remove Existing	\$	64,200.00
				Material Cost	T.	540,982.00
				Construction Cost	\$	424,500.00
Green Roof:						
Soil Medium	ft ³	10	23	\$ 644.03	\$	15,702.10
Drainage Layer Edge	lf	8	88	\$ 6.66	\$	624.80
Drainage Layer	ft ²	36	334	\$ 2.19	\$	27,912.51
Filter Layer	ft ²	1368.5	9	\$ 660.00	\$	6,296.40
Root Barrier	ft ²	1218	10	\$ 657.72	\$	6,972.00
Waterproofing Membrane	ft ²	216	56	\$ 122.95	\$	7,296.80
Momolithic Membrane	ft ²	40.65	296	\$ 42.40	\$	13,290.40
Weather Barrier	ft ²	32	375	\$ 25.99	\$	10,312.50
Vapor Barrier	ft ²	1000	12	\$ 476.68	\$	6,063.60
Gypsum Board	ft ²	32	375	\$ 11.12	\$	4,425.00
Garden Edge Barrier	lf	40	18		\$	15,872.40
				Material Cost	\$	114,768.51
				Construction Cost	\$	126,000.00
				Reinforcing Cost	\$	298,635.47
Solar Panel:			T			
				Material Cost	\$	158,208.00
				Installation Cost	\$	8,702.00
Total Cost Estimation:		I			_	
		Cool Roof Cost Green Roof Cost				1,029,682.48
		Solar Cost		\$	539,403.99 116,837.00	
		Permit, Reviewal, Issuance, and Code fees		\$	8,616.82	
			Design Cost Fees		, v	\$73,650.00
			555.A.1. 50511 665		\$	1,768,190.28





Cool and Green Roof Renovation Project



